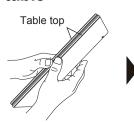




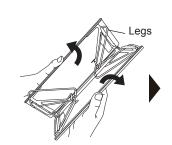
Instruction Manual

Be sure to read this manual before using the product. Keep this manual for future reference.

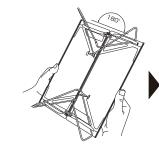
To use table



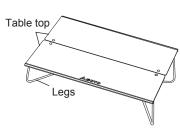
 Hold long ends of the table with both hands as shown in the figure above.



Gently open table. The legs will automatically pop up.



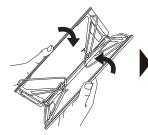
3. Make sure that both sides are at a 180-degree angle.



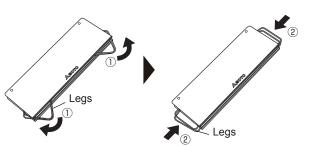
4. Turn table right-side up to use.

CAUTIONS: Never lift or move table when in use. The table does not lock in the open position, which may result in the table becoming unstable and collapsing.

To stow table



 Turn table upside down, legs up. Gently fold long ends together (like closing a book).



2.Gently slide legs between the 2 sides of table and snap closed.



3. When not in use, it is recommended to place table in stowing bag.

CAUTIONS: There is no locking system for stowing the table. When not in use, keep table in the stowing bag.

Warnings and Cautions When Using Table

- · Always place the product on a flat, firm surface.
- Never step on the product or use as a footstool. Maximum weight capacity is 3 kg or 6.6 lbs.
- Distribute weight evenly to avoid damage or tipping of table.
- · When hot objects are placed on table, the surface will become hot.
- · When a cooking appliance is placed on table, the surface will become hot.
- Always open and close gently. Failure to follow this instruction may cause legs to disconnect.
- Avoid pinching fingers between moving parts of the legs and table top.
- Before use, confirm there is no damage to legs or table top.
- Never lift or move table when in use. The table does not lock in the open position, which may result in the table becoming unstable and collapsing.
- There is no locking system for stowing the table. When not in use, keep table in the stowing bag.
- · Avoid excess force when stowing or packing the table. Failure to follow this instruction may harm the product.
- · Avoid bodily harm from corner of table top.
- · Always clean table and moving parts before and after each use to avoid potential malfunctioning of product.
- This product is intended to function strictly as a table.

Service

SOTO has made every effort to ensure that this product is in excellent condition. In the unlikely event of trouble, please contact SOTO or the retailer from which the unit was purchased.

Specifications

Size /When in use: W 29.7 x D 21.0 x H 7.8 cm (W 11.7 x D 8.3 x H 3.1 inches)
When stowed: W 29.7 x D11.0 x H 1.9 cm (W 11.7 x D 4.3 x H 0.7 inches)
Weight / Approx.395 g (13.9 oz) without carry case
Material / Table Top: Aluminum, Legs: Stainless steel, Stowing bag: Nylon
Maximum Capacity / 3 kg (6.6 lb.)

Shinfuji Burner CO.,LTD. SOTO USA Inc.

30555 Butte Creek Road, Lebanon Oregon 97355 USA Phone: 503-314-5119 info@sotooutdoors.com www.sotooutdoors.com